Tampa International Airport Monthly Noise Monitoring Office Report

March 2018



Total Jet Operations (Runway 19R,19L,1L,1R,10,28):

16,665

Total South Flow Jet
Operations
(Runway 19R and 19L):

8,073

Total North Flow Jet
Operations
(Runway 1L and 1R):

8,538

Total Commercial Jet Arrivals Runway 1R: 90

Total Commercial Jet Departures Runway 19L:

43

Total Commercial Pilot Request Deviations


(Runway 19L Departures and Runway 1R Arrivals):

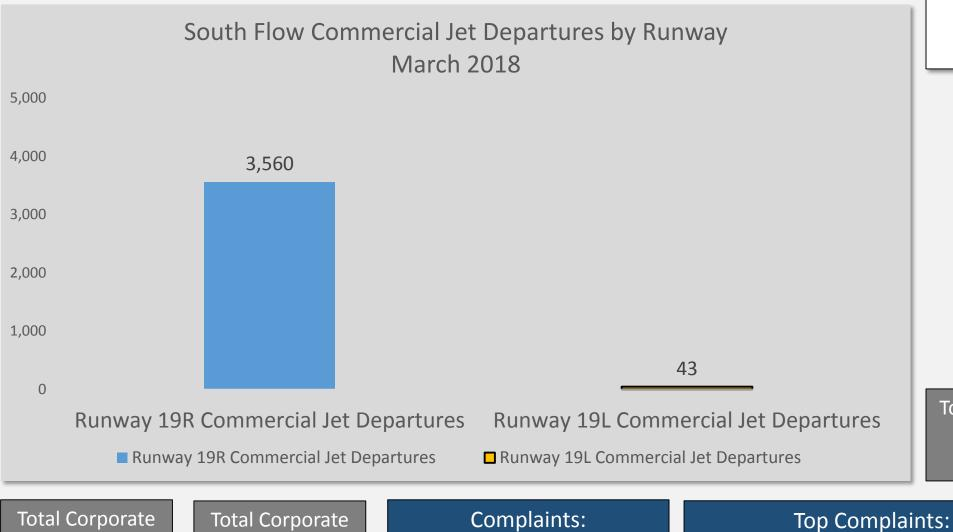
29

Total Commercial
Deviations – West
Runway Unavailable*:

63

Total Commercial FAA
Assigned Deviations:
41





Monthly Noise Report:

Airfield:

 Ongoing taxiway projects continued as well as routine runway and airfield maintenance.

Community Outreach:

- Two CNC meetings held on March 8, 2018.
- The next CNC meetings are scheduled for Thursday, May 10, 2018 from 9:30 a.m. until 10:30 a.m. and again from 5:30 p.m. until 6:30 p.m.

Total Jet Arrivals
Runway 10:
4

Total Jet Departures
Runway 28:

15

Total Corporate

Jet Arrivals

Runway 1R:

185

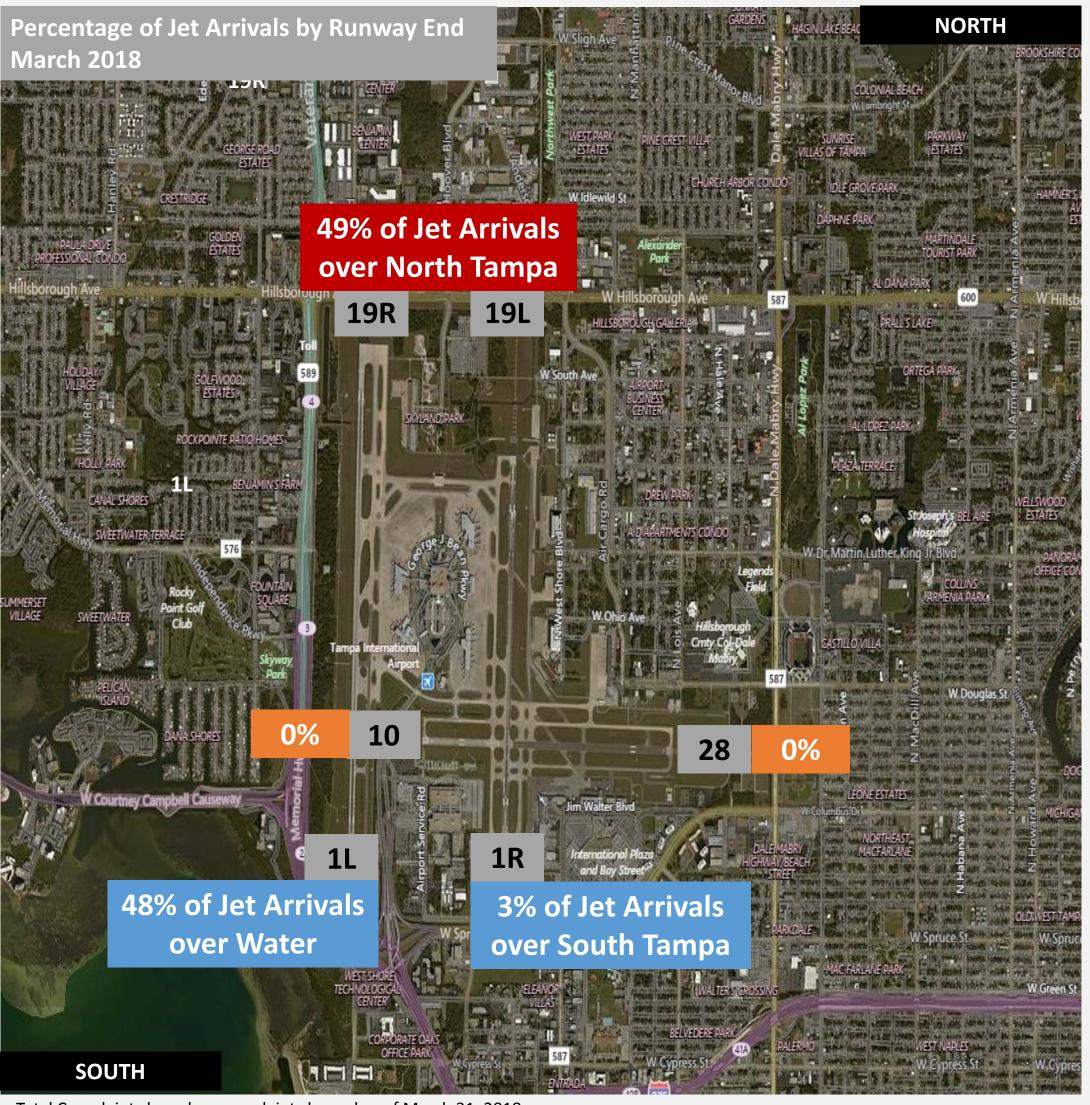
Total Corporate
Jet Pilot Request
Deviations:
96

Complaints: March 2018: 154 YTD 2018: 344

1L Jet Departures Runway 1R Arrivals Runway 28 Jet Departures

*Includes: Scheduled runway closures, unscheduled runway closures, aircraft emergencies and wildlife strike inspections.

Airport Map and Notes



Operational Totals for March 2018:

Total Jet Operations (All Runways):

Operations (All Runways):

16,665

1,824

Total Prop/Turboprop

Total South Flow
Operations All Aircraft
(Runway 19R and 19L):

Total North Flow
Operations All Aircraft
(Runway 1L and 1R):

8,782*

9,461*

All Aircraft Operations
Between 7:00 a.m. and
10:00 p.m.:
15,955**

All Aircraft Operations
Between 10:00 p.m. and
7:00 a.m.
2.534**

*Does not include Runway 10-28.

**Flights operating at 7:00 a.m. and

**Flights operating at 7:00 a.m. ar 10:00 p.m. are included in both figures.

Contact Us:

Online: www.tampaairport.com/noise-abatement

Phone: (813) 870-7843

-Total Complaints based on complaints logged as of March 31, 2018.

-Commercial jet aircraft are: Boeing, Airbus, McDonald Douglas, Douglas Corporation, Bombardier and Embraer commercial aircraft.

-Pilot Request Deviations includes commercial jet aircraft departures on Runway 19L and commercial jet aircraft arrivals on Runway 1R.

-West Runway Unavailable includes closures for maintenances and emergencies, among other factors.

-This data is compiled from the noise office software provided by Casper Airport Solutions and may differ from official FAA monthly traffic counts.